





BUILT TO OUTLAST

Our Wheelbarrows are Built to Outlast, and Our Warranty Proves It.

Our wheelbarrow will be the last you'll ever buy, and one you'll pass on generation after generation.

We are confident in the quality and craftsmanship of each of our products, offering a five-year warranty on our Scenic Lane series, and a ten-year warranty on our Scenic Road series. No questions asked.


Quality and Craftsmanship

Every wheelbarrow is constructed from the highest quality materials: heavyduty and extra-thick, high-density polyethylene trays with UV stabilizers; North American Ash handles: powdercoated steel undercarriages; and ball bearing wheel assemblies with grease fittings. Tested to 400 and 800 lb. load capacities - and American made.

SCENIC ROAD BUILT TO OUTLAST

800-POUND CAPACITY

10-YEAR WARRANTY







SCENIC ROAD SERIES

- Extra Thick High-Density Polyethylene Tray With UV Stabilizers
- 2 ¹/₈" Extra Thick Lacquered North American Ash Handles
- Extra Thick Powder-Coated Structural Steel Undercarriage
- Heavy Duty Ball Bearing Wheel Assembly With Grease Fittings
- Tire Options:
 - Flat Free
 - 6" Wide 4 Ply Turf
 - 3" Wide 4 Ply Knobby
 - 2 Ply Ribbed
- American Made In Lancaster County, PA

800-POUND CAPACITY

10-YEAR WARRANTY

6 COBIC FEET MODELS				
Model	Tray Dimensions	Tire Type	Wheels	Weight
M6-1FF	30"W x 40"L x 20"D	Flat Free	1	45 lbs.
M6-1T	30"W x 40"L x 20"D	Turf	1	47 lbs.
M6-1K	30"W x 40"L x 20"D	Knobby	1	44 lbs.
M6-1R	30"W x 40"L x 20"D	Ribbed	1	42 lbs.
M6-2FF	30"W x 40"L x 20"D	Flat Free	2	55 lbs.
M6-2T	30"W x 40"L x 20"D	Turf	2	59 lbs.
M6-2K	30"W x 40"L x 20"D	Knobby	2	54 lbs.
M6-2R	30"W × 40"L × 20"D	Ribbed	2	49 lbs


o CUBI	C FEET MODELS			
Model	Tray Dimensions	Tire Type	Wheels	Weight
M8-1FF	32"W x 48"L x 25"D	Flat Free	1	48 lbs.
M8-1T	32"W x 48"L x 25"D	Turf	1	50 lbs.
M8-1K	32"W x 48"L x 25"D	Knobby	1	48 lbs.
M8-1R	32"W x 48"L x 25"D	Ribbed	1	42 lbs.
M8-2FF	32"W x 48"L x 25"D	Flat Free	2	60 lbs.
M8-2T	32"W x 48"L x 25"D	Turf	2	64 lbs.
M8-2K	32"W x 48"L x 25"D	Knobby	2	59 lbs.
M8-2R	32"W x 48"L x 25"D	Ribbed	2	54 lbs.


10 CUE	SIC FEET MODEL	S		
Model	Tray Dimensions	Tire Type	Wheels	Weight
M10-1FF	36"W x 48"L x 28"D	Flat Free	1	50 lbs.
M10-1T	36"W x 48"L x 28"D	Turf	1	52 lbs.
M10-1K	36"W x 48"L x 28"D	Knobby	1	49 lbs.
M10-1R	36"W x 48"L x 28"D	Ribbed	1	47 lbs.
M10-2FF	36"W x 48"L x 28"D	Flat Free	2	62 lbs.
M10-2T	36"W x 48"L x 28"D	Turf	2	66 lbs.
M10-2K	36"W x 48"L x 28"D	Knobby	2	61 lbs.
M10-2R	36"W x 48"L x 28"D	Ribbed	2	56 lbs.






BUILT TO OUTLAST.







EVERYWHERE.





SCENIC LANE BUILT TO OUTLAST

400-POUND CAPACITY

5-YEAR WARRANTY





SCENIC LANE SERIES

- Heavy Duty High-Density Polyethylene Tray With UV Stabilizers
- 1 ½" Heavy Duty Lacquered North American Ash Handles
- Heavy Duty Powder-Coated Steel Undercarriage
- Heavy Duty Ball Bearing Wheel Assembly With Grease Fittings
- Tire Options:
 - 3" Wide 4 Ply Knobby
 - 2 Ply Ribbed
- American Made In Lancaster County, PA

400-POUND CAPACITY

5-YEAR WARRANTY

6 CUB	IC FEET MODELS			
Model	Tray Dimensions	Tire Type	Wheels	Weight
G6-1K	30" W x 40"L x 20" D	Knobby	1	35 lbs.
G6-1R	30" W x 40"L x 20" D	Ribbed	1	33 lbs.
G6-2K	30" W x 40"L x 20" D	Knobby	2	45 lbs.
G6-2R	30" W x 40"L x 20" D	Ribbed	2	41 lbs.
8 CUB	IC FEET MODELS			
Model				
Model	Tray Dimensions	Tire Type	Wheels	Weight
G8-1K	Tray Dimensions 32" W x 48"L x 25" D	Tire Type Knobby	Wheels	Weight 40 lbs.
	•			•
G8-1K	32" W x 48"L x 25" D	Knobby	1	40 lbs.
G8-1K G8-1R	32" W x 48"L x 25" D 32" W x 48"L x 25" D	Knobby Ribbed	1	40 lbs. 36 lbs.
G8-1K G8-1R G8-2K G8-2R	32" W x 48"L x 25" D 32" W x 48"L x 25" D 32" W x 48"L x 25" D	Knobby Ribbed Knobby	1 1 2	40 lbs. 36 lbs. 49 lbs.

2

2

Knobby

Ribbed

50 lbs.

45 lbs.

G10-2K 36" W x 48"L x 28" D

G10-2R 36" W x 48"L x 28" D



Model: M6-1FF | Capacity: 6 cu.ft.



Model: M6-1T | Capacity: 6 cu.ft.



Model: M6-1K | Capacity: 6 cu.ft.



Model: M6-1R | Capacity: 6 cu.ft.



Model: M6-2FF | Capacity: 6 cu.ft.



Model: M6-2T | Capacity: 6 cu.ft.



Model: M6-2K | Capacity: 6 cu.ft.



Model: M6-2R | Capacity: 6 cu.ft.



Model: M8-1FF | Capacity: 8 cu.ft.



Model: M8-1T | Capacity: 8 cu.ft.



Model: M8-1K | Capacity: 8 cu.ft.



Model: M8-1R | Capacity: 8 cu.ft.



Model: M8-2FF | Capacity: 8 cu.ft.



Model: M8-2T | Capacity: 8 cu.ft.



Model: M8-2K | Capacity: 8 cu.ft.



Model: M8-2R | Capacity: 8 cu.ft.



Model: M10-1FF | Capacity: 10 cu.ft.



Model: M10-1T | Capacity: 10 cu.ft.



Model: M10-1K | Capacity: 10 cu.ft.



Model: M10-1R | Capacity: 10 cu.ft.



Model: M10-2FF | Capacity: 10 cu.ft.



Model: M10-2T | Capacity: 10 cu.ft.



Model: M10-2K | Capacity: 10 cu.ft.



Model: M10-2R | Capacity: 10 cu.ft.



Model: G6-1K | Capacity: 6 cu.ft.



Model: G6-1R | Capacity: 6 cu.ft.



Model: G6-2K | Capacity: 6 cu.ft.



Model: G6-2R | Capacity: 6 cu.ft.



Model: G8-1K | Capacity: 8 cu.ft.



Model: G8-1R | Capacity: 8 cu.ft.



Model: G8-2K | Capacity: 8 cu.ft.



Model: G8-2R | Capacity: 8 cu.ft.



Model: G10-2K | Capacity: 10 cu.ft.



Model: G10-2R | Capacity: 10 cu.ft.



Yes, there really is a Scenic Road.

It all started in 1977 in a small barn out on Scenic Road in beautiful Lancaster County, PA. The barn was on a farm owned by Mr. Lapp, a man whose family had been working the land in the Amish way for generations.

Needless to say, Mr. Lapp knew a thing or two about farming, and about creating products that would make the job more efficient. A two-wheeled wheelbarrow that remains the industry standard today—for ease of use, stability, and longevity—was the first of its kind. This was brought to market in 1982.

Mr. Lapp made innovative changes like this, as he used his own experience as inspiration.

In 2003, Mr. Lapp chose to return to his first love: *farming*. He sold *Scenic Road Manufacturing* to David Esh, a long-time employee, who continues to run the company today.

In keeping with its roots, *Scenic Road Manufacturing* remains a privately-owned Amish business, always true to its strong values when it comes to family and faith.

Our customers are always welcome to visit.





3539 Scenic Road • Gordonville, PA 17529 717-768-7300 | www.scenicroadproducts.com

